#### Joint CALL/ACBD and TALL 2018 Salary Survey Report

In 2018 the Toronto Association of Law Libraries (TALL) and the Canadian Association of Law Libraries / L'Association canadienne des bibliothèques de droit (CALL / ACBD) conducted a joint Salary Survey.

The purpose of the survey is to determine benchmark employment remuneration received by members of TALL and CALL / ACBD.

The last salary surveys were conducted in 2016 (TALL) and in 2013 (CALL/ACBD). This present survey was carried out in the autumn of 2018 and the data collected in November 2018.

A subset of the data was used to produce a report for TALL which has been published separately.

The analysis is based on 537 invitees, of whom 222 responded, with an invitee response rate of 41.34%.

The analysis looked at many data points. Examples include salary crossed with variables such as region, gender, library type, patron size, experience, and job title.

Data was not reported where the privacy of respondents would not be assured. Generally, this occurred where there were ten or fewer respondents for a particular question or data point.

The average respondent to the survey is a woman who has worked in the profession for 16.5 years, at a firm with a patron population of between 101-200 and earns \$78,894 /yr.

Some overall observations show that salaries have gone up from 2013 with academic and government librarians continuing to show the highest salaries. The gap between male and female salaries has approximately doubled over the past six years. Generally, having a second post-secondary degree, in addition to a MLS, continues to suggest a higher salary.

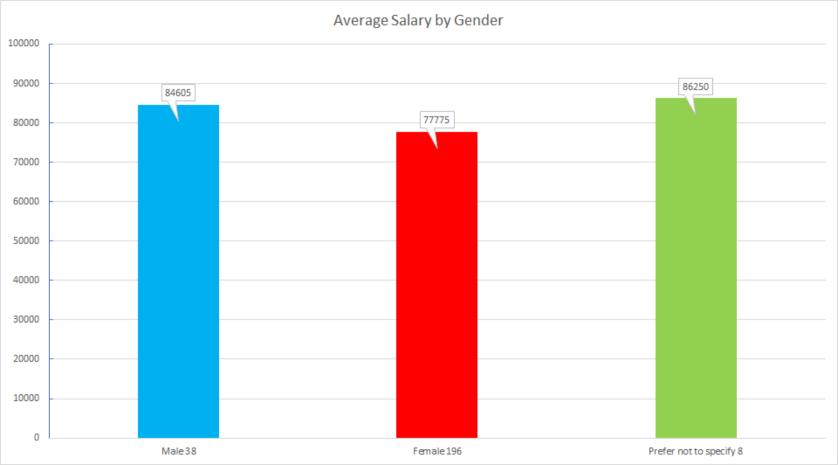
The CALL / ACBD & TALL Salary Survey Committee

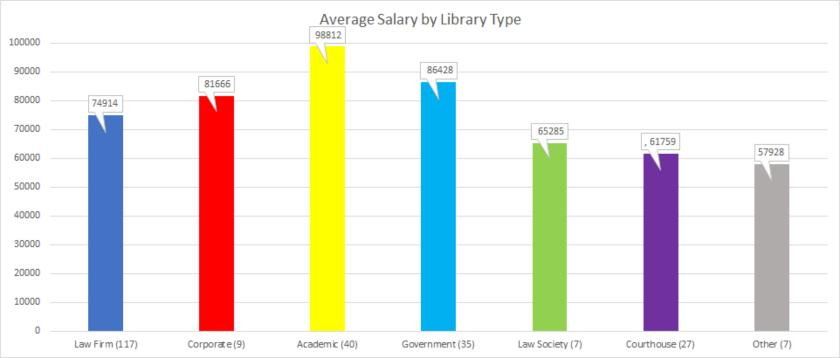
Erica Friesen		
Katie Thomas		
Mark Lewis		
Sara Klein		

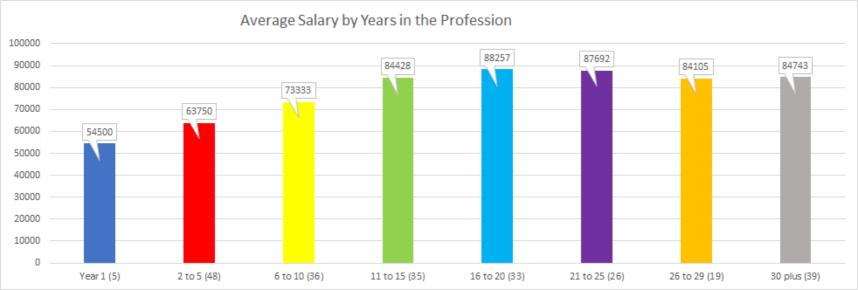
Stef Alexandru

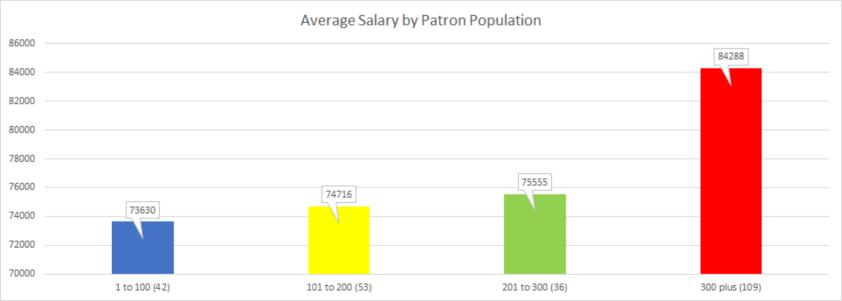
Louise Hamel

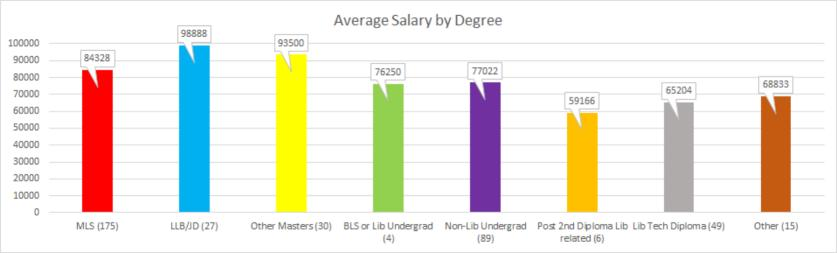










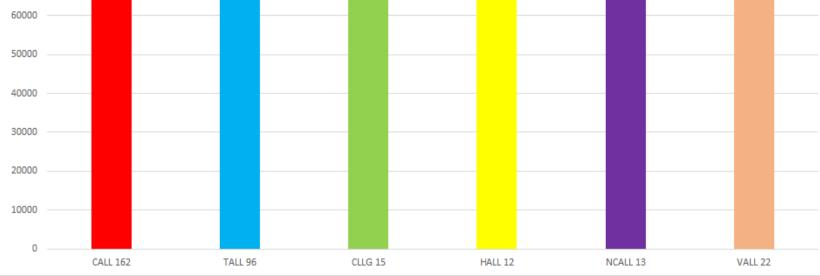






# 90000 89038 87884 83271 83782 83357 72500 70000 60000

Average Salary by Association



#### **Cross Tabs**

#### Table of contents

Report Info	
Question 1: What province, region or territory do you primarily work in?	2
Question 2: In which type of library do you work?	3
Question 3: Including yourself, please indicate the total number of Full Time staff in your library o	4
Question 4: Please indicate the total number of part-time staff in your library or department	5
Question 5: Which one of the following job titles most closely matches your role?	6
Question 6: Please indicate your level of education. Check all that apply	8
Question 7: Please indicate the number of employees you supervise or manage (full and/or part-time)	10
Question 8: How many years have you worked in the library and information science field , including I	11
Question 9: How many years have you worked for your current employer?	13
Question 10: Approximately how many legal professionals and students are served by your library?	15
Question 11: What is your current work status?	16
Question 12: Please indicate the average number of hours you work per week	17
Question 13: If you work part-time, please indicate your current hourly wage range. (If you work m	18
Question 14: Please select your current gross salary range (excluding bonuses)	19
Question 15: Did you receive a bonus in the past 12 months?	20
Question 16: What is the nature of your employer's bonus program?	21
Question 17: What was the size of bonus/pay for performance you received in the past 12 months?	22
Question 18: Have you changed positions in the past year?	23
Question 19: Internal Change. Please indicate any percentage pay increase received.	24
Question 20: External Change Please indicate any percentage pay increase received.	25
Question 21: No change, in the same position Please indicate any percentage pay increase received	26
Question 22: Please indicate all the employment benefits that are available to you	27
Levels	27
Question 23: Are you able to choose which benefits make up your total benefit package?	29
Question 24: Please indicate the number of paid vacation days you receive on an annual basis, not inc	30
Question 25: Are you compensated for overtime?	31
Question 26: How is continuing education supported by your employer?	32
Levels	32
Question 27: Please indicate any of the following options available to you	33
Question 28: Please indicate any of the following areas for which you are responsible	34
Question 29: Please indicate any of the following knowledge management-related activities which you a	36
Question 30: Please select any of the following associations you belong to:	37
Question 31: Please indicate your gender identity:	39
Question 32: Please indicate your ethnicity	40
Question 1 / Question 14: What province, region or territory do you primarily work in? / Please selec	41
Question 31 / Question 14: Please indicate your gender identity: / Please select your current gross s	43
Question 30 / Question 14: Please select any of the following associations you belong to: / Please se	45
Question 2 / Question 14: In which type of library do you work? / Please select your current gross sa	47
Question 10 / Question 14: Approximately how many legal professionals and students are served by your	49
Question 15 / Question 2: Did you receive a bonus in the past 12 months? / In which type of library d	51
Question 2 / Question 11: In which type of library do you work? / What is your current work status?	52
Question 11 / Question 1: What is your current work status? / What province, region or territory do y	53

i

Question 14 / Question 8: Please select your current gross salary range (excluding bonuses). / How ma	54
Question 10 / Question 14: Approximately how many legal professionals and students are served by your	5
Question 5 / Question 14: Which one of the following job titles most closely matches your role? / Ple	59
Question 6 / Question 14: Please indicate your level of education. Check all that apply. / Please se	61
Question 2 / Question 30: In which type of library do you work? / Please select any of the following	6

#### Report info

Report date: Start date:

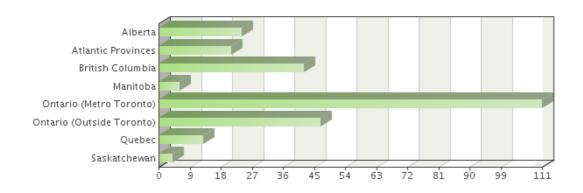
Stop date:

Number of completed responses:

Number of invitees: Invitees that responded: Invitee response rate: Wednesday, May 22, 2019 11:30:21 AM ADT Tuesday, July 3, 2018 11:27:00 AM ADT

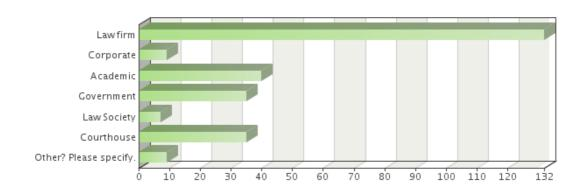
Thursday, November 15, 2018 12:59:00 AM AST

## Question 1 What province, region or territory do you primarily work in?



· ·		
Choices	Absolute frequency	Relative frequency
Alberta	24	8.96%
Atlantic Provinces	21	7.84%
British Columbia	42	15.67%
Manitoba	6	2.24%
Ontario (Metro Toronto)	111	41.42%
Ontario (Outside Toronto)	47	17.54%
Quebec	13	4.85%
Saskatchewan	4	1.49%
Sum:	268	100%
Not answered:	0	0%

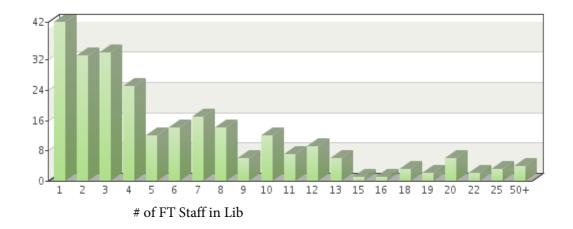
## Question 2 In which type of library do you work?



1.104401103		
Choices	Absolute frequency	Relative frequency
Law firm	132	49.25%
Corporate	9	3.36%
Academic	40	14.93%
Government	35	13.06%
Law Society	7	2.61%
Courthouse	35	13.06%
Other? Please specify.	9	3.36%
Sum:	267	99.63%
Not answered:	1	0.37%

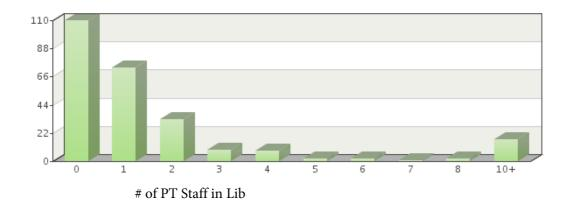
Last choice text input	
Association	
Police	
independent	
independent	
Secondary School	
Non-profit organization	
Accounting firm	
Client Services	
Consulting Firm	

# Question 3 Including yourself, please indicate the total number of Full Time staff in your library or department.



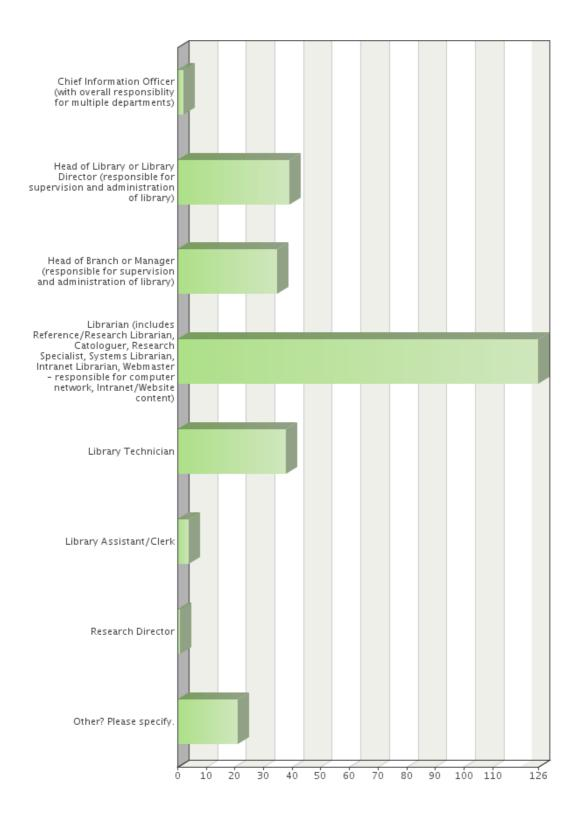
Items	Absolute frequency	Relative frequency
1	42	15.67%
2	33	12.31%
3	34	12.69%
4	25	9.33%
5	12	4.48%
6	14	5.22%
7	17	6.34%
8	14	5.22%
9	6	2.24%
10	12	4.48%
11	7	2.61%
12	9	3.36%
13	6	2.24%
15	1	0.37%
16	1	0.37%
18	3	1.12%
19	2	0.75%
20	6	2.24%
22	2	0.75%
25	3	1.12%
50+	4	1.49%
Sum:	253	94.4%
Not answered:	15	5.6%

# Question 4 Please indicate the total number of part-time staff in your library or department.



	The year of the same of the sa	
Items	Absolute frequency	Relative frequency
0	110	41.04%
1	73	27.24%
2	33	12.31%
3	9	3.36%
4	8	2.99%
5	2	0.75%
6	2	0.75%
7	1	0.37%
8	2	0.75%
10+	17	6.34%
Sum:	257	95.9%
Not answered:	11	4.1%

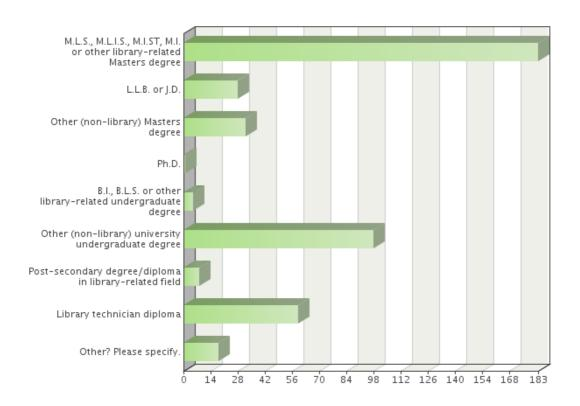
Question 5
Which one of the following job titles most closely matches your role?



Choices	Absolute frequency	Relative frequency
Chief Information Officer (with overall responsibility for multiple departments)	2	0.75%
Head of Library or Library Director (responsible for supervision and administration of library)	39	14.55%
Head of Branch or Manager (responsible for supervision and administration of library)	35	13.06%
Librarian (includes Reference/Research Librarian, Catologuer, Research Specialist, Systems Librarian, Intranet Librarian, Webmaster - responsible for computer network, Intranet/Website content)	126	47.01%
Library Technician	38	14.18%
Library Assistant/Clerk	4	1.49%
Research Director	1	0.37%
Other? Please specify.	21	7.84%
Sum:	266	99.25%
Not answered:	2	0.75%

Answers to Other:
Spécialiste, Recherche juridique   Research Specialist, Legal
L.I.T. sole staff - overall responsibility for library
Library Resources and Systems Administrator (glorified library tech)
Non-librarian role
KM Director
Projects Manager
Knowledge Management Specialist
Research Specialist
Coordinator
Library Director responsible who oversees 6 offices in Canada
Currently, my responsibilities make me half Manager and half Librarian.
Loose-Leaf Filer
Library Resources and Systems Administrator (somewhere between a librarian and a library tech)
Knowledge Management Specialist
consultant / owner and principal
solo library staff
Manager, Records
Researcher / Writer
Senior Client Relationship Manager
competitive intelligence manager
Researcher

#### Please indicate your level of education. Check all that apply.



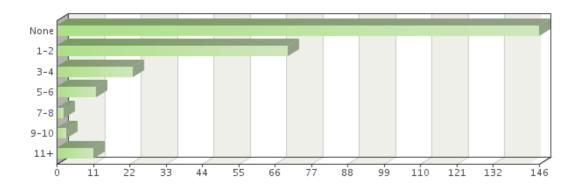
Frequency table

Choices	Absolute frequency	Relative frequency by choice	Relative frequency
M.L.S., M.L.I.S., M.I.ST, M.I. or other library-related Masters degree	183	42.36%	68.28%
L.L.B. or J.D.	28	6.48%	10.45%
Other (non-library) Masters degree	32	7.41%	11.94%
Ph.D.	1	0.23%	0.37%
B.I., B.L.S. or other library-related undergraduate degree	5	1.16%	1.87%
Other (non-library) university undergraduate degree	98	22.69%	36.57%
Post-secondary degree/diploma in library-related field	8	1.85%	2.99%
Library technician diploma	59	13.66%	22.01%
Other? Please specify.	18	4.17%	6.72%
Sum:	432	100%	-
Not answered:	0	_	0%

# Answers to Other: Barreau du Québec partial completion of library technician program Professional Certifications Post secondary diploma in non-library field Post Secondary diploma non library related college diploma in Television Broadcasting and Executive Office Administration PM and Marketing Certificates Post-secondary education in Accounting including library related classes PMP Masters of Science Paralegal

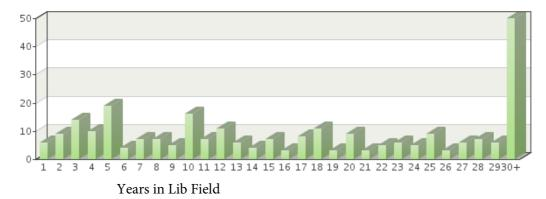
IT diploma	
MSL	
B.A and B.Ed	
BCL	
Legal Studies Paralegal Diploma	
MBA	

# Question 7 Please indicate the number of employees you supervise or manage (full and/or part-time).



Choices	Absolute frequency	Relative frequency
None	146	54.48%
1-2	70	26.12%
3-4	23	8.58%
5-6	12	4.48%
7-8	2	0.75%
9-10	3	1.12%
11+	11	4.1%
Sum:	267	99.63%
Not answered:	1	0.37%

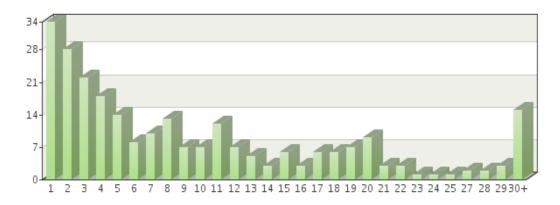
How many years have you worked in the library and information science field , including law libraries?



Question 8 How many years have you worked in the library and information science field , including law libraries?

T requericy table	Absolute	Relative	
Items	frequency	frequency	
1	6	2.24%	
2	9	3.36%	
3	14	5.22%	
4	10	3.73%	
5	19	7.09%	
6	4	1.49%	
7	7	2.61%	
8	7	2.61%	
9	5	1.87%	
10	16	5.97%	
11	7	2.61%	
12	11	4.1%	
13	6	2.24%	
14	4	1.49%	
15	7	2.61%	
16	3	1.12%	
17	8	2.99%	
18	11	4.1%	
19	3	1.12%	
20	9	3.36%	
21	3	1.12%	
22	5	1.87%	
23	6	2.24%	
24	5	1.87%	
25	9	3.36%	
26	3	1.12%	
27	6	2.24%	
28	7	2.61%	
29	6	2.24%	
30+	50	18.66%	
Sum:	266	99.25%	
Not answered:	2	0.75%	

How many years have you worked for your current employer?

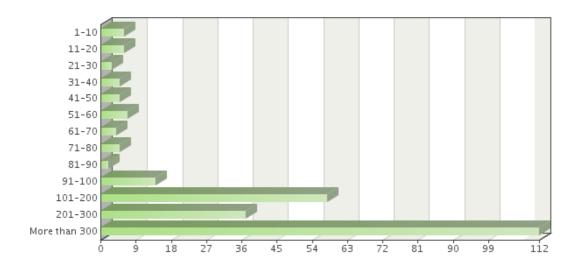


Years worked for current employer

Question 9 How many years have you worked for your current employer?

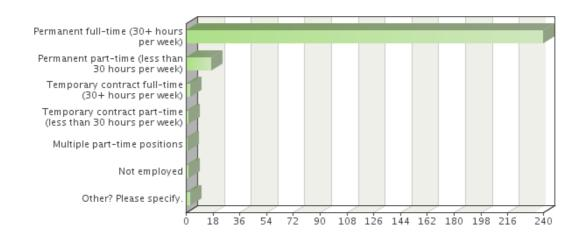
Items	Absolute frequency	Relative frequency
1	34	12.69%
2	28	10.45%
3	22	8.21%
4	18	6.72%
5	14	5.22%
6	8	2.99%
7	10	3.73%
8	13	4.85%
9	7	2.61%
10	7	2.61%
11	12	4.48%
12	7	2.61%
13	5	1.87%
14	3	1.12%
15	6	2.24%
16	3	1.12%
17	6	2.24%
18	6	2.24%
19	7	2.61%
20	9	3.36%
21	3	1.12%
22	3	1.12%
23	1	0.37%
24	1	0.37%
25	1	0.37%
27	2	0.75%
28	2	0.75%
29	3	1.12%
30+	15	5.6%
Sum:	256	95.52%
Not answered:	12	4.48%

Question 10
Approximately how many legal professionals and students are served by your library?



	equelity table	
Choices	Absolute frequency	Relative frequency
1-10	6	2.24%
11-20	6	2.24%
21-30	3	1.12%
31-40	5	1.87%
41-50	5	1.87%
51-60	7	2.61%
61-70	4	1.49%
71-80	5	1.87%
81-90	2	0.75%
91-100	14	5.22%
101-200	58	21.64%
201-300	37	13.81%
More than 300	112	41.79%
Sum:	264	98.51%
Not answered:	4	1.49%

#### What is your current work status?



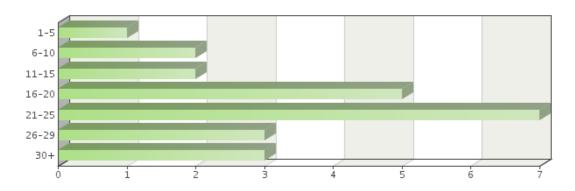
Choices	Absolute frequency	Relative frequency
Permanent full-time (30+ hours per week)	240	89.55%
Permanent part-time (less than 30 hours per week)	17	6.34%
Temporary contract full-time (30+ hours per week)	3	1.12%
Temporary contract part-time (less than 30 hours per week)	2	0.75%
Multiple part-time positions	1	0.37%
Not employed	2	0.75%
Other? Please specify.	3	1.12%
Sum:	268	100%
Not answered:	0	0%

Answers	to	Other:
---------	----	--------

Contract			
Self-employed			
self-employed			

Please indicate the average number of hours you work per week.

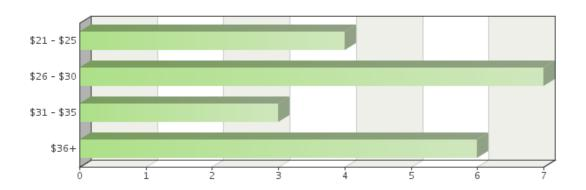
(for those who indicated Part-time status)



	equeries table	
Choices	Absolute frequency	Relative frequency
1-5	1	0.37%
6-10	2	0.75%
11-15	2	0.75%
16-20	5	1.87%
21-25	7	2.61%
26-29	3	1.12%
30+	3	1.12%
Sum:	23	8.58%
Not answered:	245	91.42%

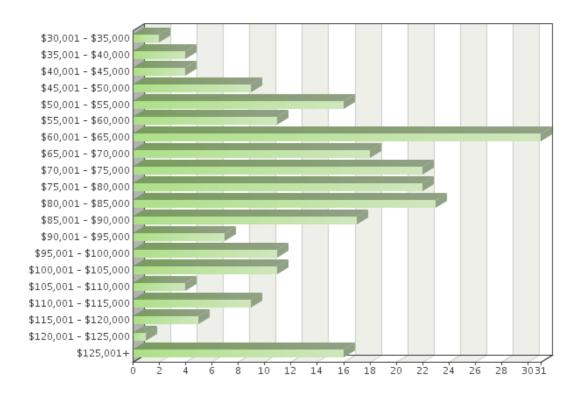
If you work part-time, please indicate your current hourly wage range.

(If you work mulitiple part-time positions select more than one pay range).



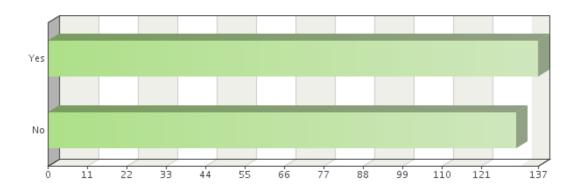
1 requested table			
Choices	Relative Absolute frequency by Relative frequency choice frequency		
\$21 - \$25	4 20% 1.49%		
\$26 - \$30	7 35% 2.61%		
\$31 - \$35	3 15% 1.12%		
\$36+	6 30% 2.24%		
Sum:	20 100% -		
Not answered:	248 - 92.54%		

Question 14
Please select your current gross salary range (excluding bonuses).



Choices	Absolute frequency	Relative frequency
\$30,001 - \$35,000	2	0.75%
\$35,001 - \$40,000	4	1.49%
\$40,001 - \$45,000	4	1.49%
\$45,001 - \$50,000	9	3.36%
\$50,001 - \$55,000	16	5.97%
\$55,001 - \$60,000	11	4.1%
\$60,001 - \$65,000	31	11.57%
\$65,001 - \$70,000	18	6.72%
\$70,001 - \$75,000	22	8.21%
\$75,001 - \$80,000	22	8.21%
\$80,001 - \$85,000	23	8.58%
\$85,001 - \$90,000	17	6.34%
\$90,001 - \$95,000	7	2.61%
\$95,001 - \$100,000	11	4.1%
\$100,001 - \$105,000	11	4.1%
\$105,001 - \$110,000	4	1.49%
\$110,001 - \$115,000	9	3.36%
\$115,001 - \$120,000	5	1.87%
\$120,001 - \$125,000	1	0.37%
\$125,001+	16	5.97%
Sum:	243	90.67%
Not answered:	25	9.33%

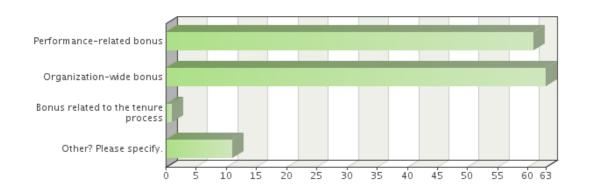
#### Did you receive a bonus in the past 12 months?



· · · · · · · · · · · · · · · · · · ·		
Choices	Absolute frequency	Relative frequency
Yes	137	51.12%
No	131	48.88%
Sum:	268	100%
Not answered:	0	0%

Answers to Other:

#### What is the nature of your employer's bonus program?



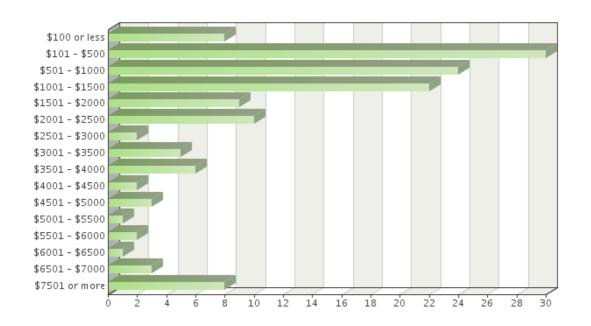
Frequency table

Choices	Absolute frequency	Relative frequency		
Performance-related bonus	61	22.76%		
Organization-wide bonus	63	23.51%		
Bonus related to the tenure process	1	0.37%		
Other? Please specify.	11	4.1%		
Sum:	136	50.75%		
Not answered:	132	49.25%		

1% organization-wide, additional based on performance	
christmas	
don't know	
Organization-wide bonus is annual plus performance-related bonus issued on occasion	
Christmas	
combination of personal and organization's performance	
Christmas	
horaire de soir	
No idea.	

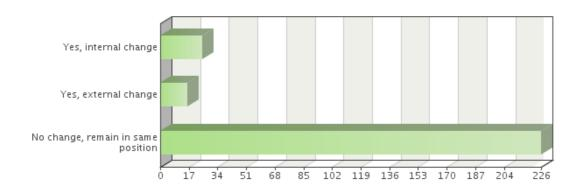
Annual bonus that was given to my predecessor (it's habit)
year end/ "christmas bonus"

Question 17
What was the size of bonus/pay for performance you received in the past 12 months?



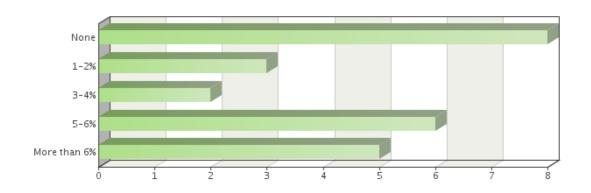
1 Toquonoy table				
Choices	Absolute frequency	Relative frequency		
\$100 or less	8	2.99%		
\$101 - \$500	30	11.19%		
\$501 - \$1000	24	8.96%		
\$1001 - \$1500	22	8.21%		
\$1501 - \$2000	9	3.36%		
\$2001 - \$2500	10	3.73%		
\$2501 - \$3000	2	0.75%		
\$3001 - \$3500	5	1.87%		
\$3501 - \$4000	6	2.24%		
\$4001 - \$4500	2	0.75%		
\$4501 - \$5000	3	1.12%		
\$5001 - \$5500	1	0.37%		
\$5501 - \$6000	2	0.75%		
\$6001 - \$6500	1	0.37%		
\$6501 - \$7000	3	1.12%		
\$7501 or more	8	2.99%		
Sum:	136	50.75%		
Not answered:	132	49.25%		

#### Have you changed positions in the past year?



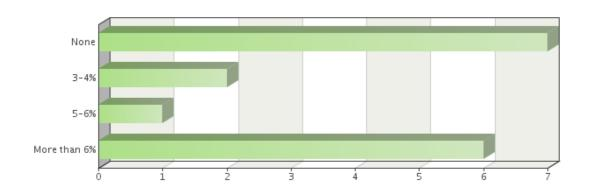
Choices	Absolute frequency	Relative frequency		
Yes, internal change	25	9.33%		
Yes, external change	16	5.97%		
No change, remain in same position	226	84.33%		
Sum:	267	99.63%		
Not answered:	1	0.37%		

# Question 19 Internal Change. Please indicate any percentage pay increase received.



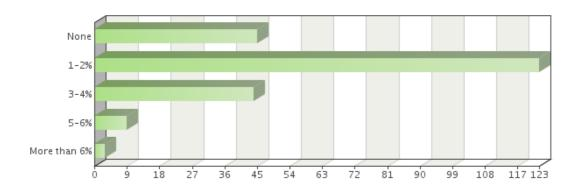
	deries table	
Choices	Absolute frequency	Relative frequency
None	8	2.99%
1-2%	3	1.12%
3-4%	2	0.75%
5-6%	6	2.24%
More than 6%	5	1.87%
Sum:	24	8.96%
Not answered:	244	91.04%

### External Change Please indicate any percentage pay increase received.



	equeries table	
Choices	Absolute frequency	Relative frequency
None	7	2.61%
3-4%	2	0.75%
5-6%	1	0.37%
More than 6%	6	2.24%
Sum:	16	5.97%
Not answered:	252	94.03%

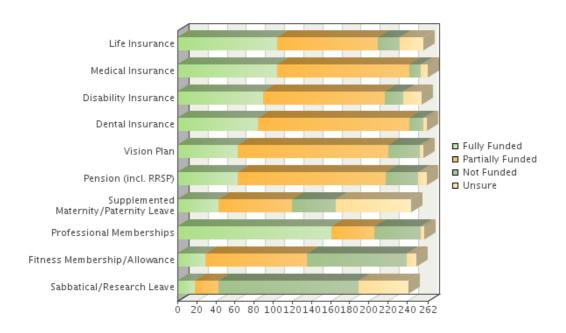
No change, in the same position Please indicate any percentage pay increase received.



Trequency a	ADIO	
Choices	Absolute frequency	Relative frequency
None	45	16.79%
1-2%	123	45.9%
3-4%	44	16.42%
5-6%	9	3.36%
More than 6%	3	1.12%
Sum:	224	83.58%
Not answered:	44	16.42%

Please indicate all the employment benefits that are available to you.

#### Levels



	Fully Funded	Partially Funded	Not Funded	Unsure	Sum
Life Insurance	104	106	23	24	257
Medical Insurance	104	139	12	7	262
Disability Insurance	90	127	19	20	256
Dental Insurance	84	159	14	4	261
Vision Plan	63	158	33	3	257
Pension (incl. RRSP)	63	155	34	9	261
Supplemente d Maternity/Pat ernity Leave	43	77	46	79	245
Professional Memberships	161	45	49	3	258
Fitness Membership/ Allowance	29	107	104	10	250
Sabbatical/R esearch Leave	18	25	147	52	242
Sum	759	1098	481	211	2549

<sup>\*</sup>Sequence of numbers in a cell

Absolute frequency

#### Text input

Annual Conference allowance

Employee and family assistance program

Sabbatical leave could be fully funded or partially funded, depending on how long it is and how often one takes them.

As I am 65 many fringe benefits were withdrawn fro me

Employee Assistance Program - Fully funded Education Assistance program - Partially Funded Birthday Gift Long-service Awards Provision of legal services

I have no idea what funded means. I pay into the benefits and definitely don't get as much back covered as I pay in.

Smart phone + data Parking

Contract Position

Travel medical insurance

transit subsidy travel insurance

Tuition reimbursement for children; professional expenses reimbursement annual allowance

professional development allowance

corporate transit pass discount and other discounts

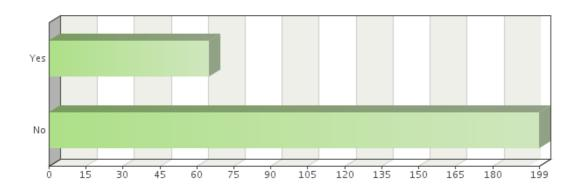
I have access to some programs through professional memberships. (Note: there is not Not Apply category in your survey so I am having to answer slightly incorrectly.) I don't have a librayr, per se - I do contract work, for eg. and use public libraries and on-line sources. Eg. Vacation - unpaid entirely as I am self-employed.

Plus a few extra days paid leave during Christmas season outside of the statutory holidays.

100% paid parking

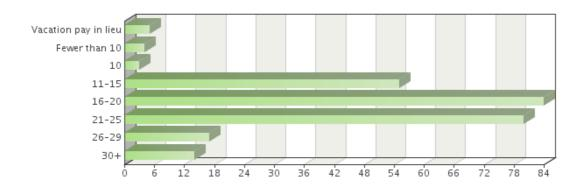
Union funds medical/dental/life insurance plan (ELHT)

### Are you able to choose which benefits make up your total benefit package?



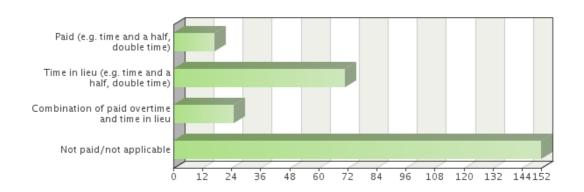
	deries table	
Choices	Absolute frequency	Relative frequency
Yes	65	24.25%
No	199	74.25%
Sum:	264	98.51%
Not answered:	4	1.49%

Please indicate the number of paid vacation days you receive on an annual basis, not including statutory holidays.



	ionoy table	
Choices	Absolute frequency	Relative frequency
Vacation pay in lieu	5	1.87%
Fewer than 10	4	1.49%
10	3	1.12%
11-15	55	20.52%
16-20	84	31.34%
21-25	80	29.85%
26-29	17	6.34%
30+	14	5.22%
Sum:	262	97.76%
Not answered:	6	2.24%

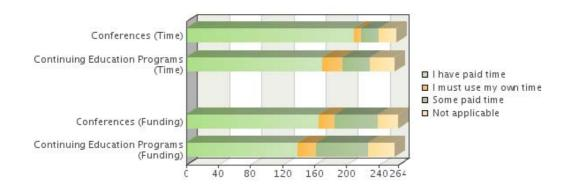
### Are you compensated for overtime?



r requestey table		
Choices	Absolute frequency	Relative frequency
Paid (e.g. time and a half, double time)	17	6.34%
Time in lieu (e.g. time and a half, double time)	71	26.49%
Combination of paid overtime and time in lieu	25	9.33%
Not paid/not applicable	152	56.72%
Sum:	265	98.88%
Not answered:	3	1.12%

### How is continuing education supported by your employer?

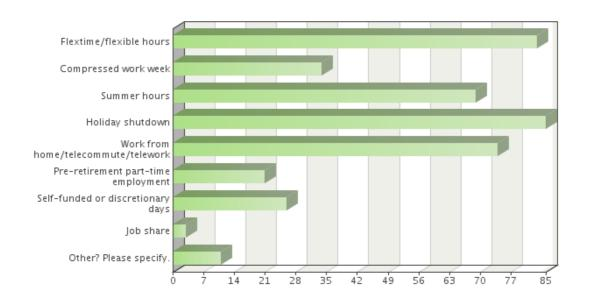
#### Levels



	I have paid time	I must use my own time	Some paid time	Not applicable	Sum
Conferences (Time)	209	9	22	22	262
Continuing Education Programs (Time)	170	25	34	31	260
Conferences (Funding)	166	19	54	25	264
Continuing Education Programs (Funding)	140	22	65	33	260
Sum	685	75	175	111	1046

<sup>\*</sup>Sequence of numbers in a cell

#### Please indicate any of the following options available to you.



Frequency table

Choices	Absolute frequency	Relative frequency by choice	Relative frequency
Flextime/flexible hours	83	20.44%	30.97%
Compressed work week	34	8.37%	12.69%
Summer hours	69	17%	25.75%
Holiday shutdown	85	20.94%	31.72%
Work from home/telecommute/telework	74	18.23%	27.61%
Pre-retirement part-time employment	21	5.17%	7.84%
Self-funded or discretionary days	26	6.4%	9.7%
Job share	3	0.74%	1.12%
Other? Please specify.	11	2.71%	4.1%
Sum:	406	100%	-
Not answered:	69	-	25.75%

#### Answers to Other:

Compressed work week/flextime is available at my firm but I don't think it's available to me because the library team is small. Work from home is available in emergency situations i.e. mobility issues.

none of the above

Contract

personal paid days for specific reasons (moving, wedding, etc.)

I totally manage my own schedule

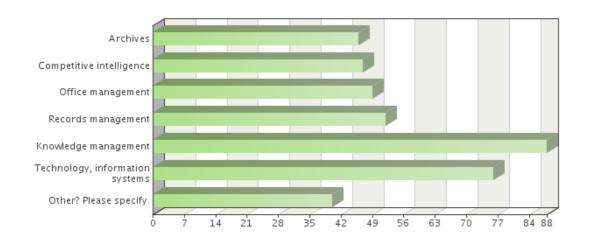
1 summer xtra festival day, on a use it or lose it basis

Research Days

none of those

We are allotted personal days which cannot be used in a block like vacation days.

### Please indicate any of the following areas for which you are responsible.

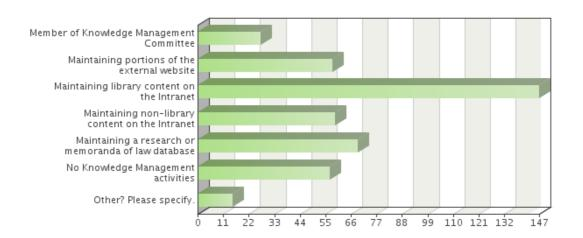


Choices	Absolute frequency	Relative frequency by choice	Relative frequency
Archives	46	11.56%	17.16%
Competitive intelligence	47	11.81%	17.54%
Office management	49	12.31%	18.28%
Records management	52	13.07%	19.4%
Knowledge management	88	22.11%	32.84%
Technology, information systems	76	19.1%	28.36%
Other? Please specify.	40	10.05%	14.93%
Sum:	398	100%	-
Not answered:	90	-	33.58%

Answers to Other:
Recherche juridique
copyright assignment
Support of Legal Deaprtment
web maintenance, social media, teaching
Litigation Support software - in house expert
Financial management: budgeting, financial reports, bookkeeping, etc.
Circulation and technical processing.
Copyright Officer
purchasing
Continuous Improvement
acquisitions
ibrary daily maintenance
None
membership
Training
Technical services/reference
Training and firm LMS
Our team leads CI research and participates in KM projects.
Limited KM
Loose-Leaf

Technical processing (e.g., cataloguing)	
Library reports to Director of IT, has some responsibilities related to Intranet	
postings	
Legal Research	
process improvement	
administration	
Branches and Reference Services	
collection management	
research - legal, visual, archival	
Copyright Licensing, Library Budget, Oversee occassional contracted employees	
cpd for lawyers	
Research	
Information Services	
creation and curation of recommended lists, training materials, promotional materials, communications strate outreach, staff and external training	gy and
Reference	
reference	
the library!!	
Collections, Frontline service	
collection management	

Please indicate any of the following knowledge management-related activities which you are involved in or responsible for.



Frequency table

Choices	Absolute frequency	Relative frequency by choice	Relative frequency
Member of Knowledge Management Committee	27	6.25%	10.07%
Maintaining portions of the external website	58	13.43%	21.64%
Maintaining library content on the Intranet	147	34.03%	54.85%
Maintaining non-library content on the Intranet	59	13.66%	22.01%
Maintaining a research or memoranda of law database	69	15.97%	25.75%
No Knowledge Management activities	57	13.19%	21.27%
Other? Please specify.	15	3.47%	5.6%
Sum:	432	100%	-
Not answered:	29	-	10.82%

#### Answers to Other:

I am tasked with maintaining the organizational memory, and finding, gathering, assessing, organizing, and sharing information (legal and organizational)

Full responsibility for document management system including design

**Precedents** 

Metadata for closing books, indices for legal updates

Manage OneLog, which functions as a kind of intranet. Also maintain various digital collections within Filesite

There is discussion of greater responsibities in my new role but nothing assigned yet.

Managing and administration for legal technology projects

Managing internal Continuing Legal Education Program

Maintaining expert witness database

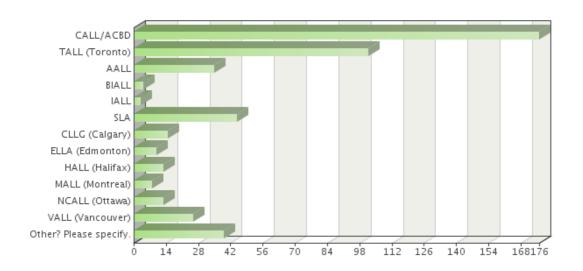
Current awareness

obtaining IP rights

Maintain corporate memory archives

formation

### Please select any of the following associations you belong to:



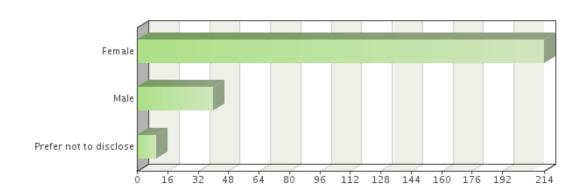
Choices	Absolute frequency	Relative frequency by choice	Relative frequency
CALL/ACBD	176	35.99%	65.67%
TALL (Toronto)	102	20.86%	38.06%
AALL	35	7.16%	13.06%
BIALL	4	0.82%	1.49%
IALL	3	0.61%	1.12%
SLA	45	9.2%	16.79%
CLLG (Calgary)	15	3.07%	5.6%
ELLA (Edmonton)	10	2.04%	3.73%
HALL (Halifax)	13	2.66%	4.85%
MALL (Montreal)	8	1.64%	2.99%
NCALL (Ottawa)	13	2.66%	4.85%
VALL (Vancouver)	26	5.32%	9.7%
Other? Please specify.	39	7.98%	14.55%
Sum:	489	100%	-
Not answered:	13	-	4.85%

Alisweis to Other.	Answers	to	Other:
--------------------	---------	----	--------

ARMA, ALORMA
Ontario Government Libraries (CoP)
AIIM
CAPAL, APLA
OCLA
OCLA, OLA
ABA
OLA
SCIP
OLA
OCLA
ALA
AJBD

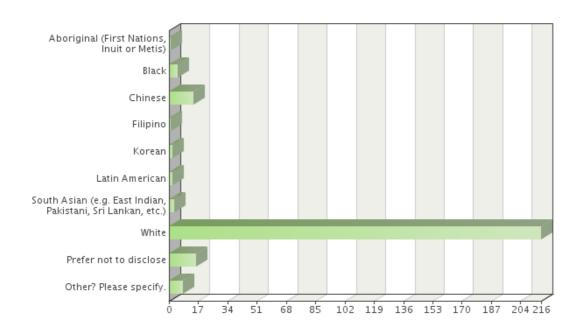
**OCLA** OALT/ABO OALT & ARMA **OCLA** PMI ABA NBPLA, APLA OALT Ontario Government Libraries Council (OGLC) OALT AIIM, ARMA, AIIP **OCLA OCLA** OCLA - Ontario Courthouse ARMA, a11yTO LSA, Barreau du Quebec ALA OLA **OGLC** OLA, ASIST AIIM **OCLA** OCLA (Ontario Courthouse Libraries Association) Cercle des professionnels de l'information only member during year when have attended a conference. Of the above only 1 year of AALL membership in 10 years of employment. **BCLMA** 

### Please indicate your gender identity:



Trequeriey table						
Choices	Absolute frequency	Relative frequency				
Female	214	79.85%				
Male	40	14.93%				
Prefer not to disclose	10	3.73%				
Sum:	264	98.51%				
Not answered:	4	1.49%				

### Please indicate your ethnicity.

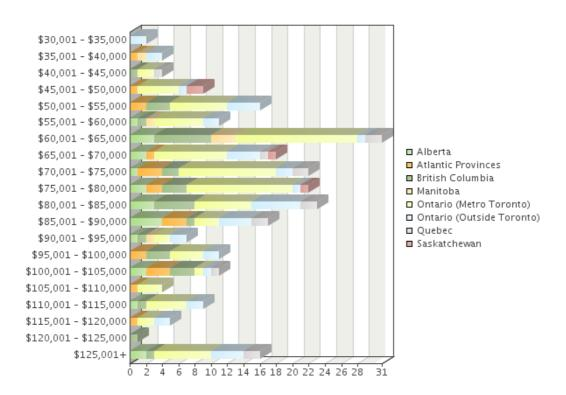


Choices	Absolute frequency	Relative frequency by choice	Relative frequency
Aboriginal (First Nations, Inuit or Metis)	1	0.37%	0.37%
Black	5	1.87%	1.87%
Chinese	14	5.22%	5.22%
Filipino	1	0.37%	0.37%
Korean	2	0.75%	0.75%
Latin American	2	0.75%	0.75%
South Asian (e.g. East Indian, Pakistani, Sri Lankan, etc.)	3	1.12%	1.12%
White	216	80.6%	80.6%
Prefer not to disclose	16	5.97%	5.97%
Other? Please specify.	8	2.99%	2.99%
Sum:	268	100%	-
Other? Please Specify:	5	-	1.87%

Last choice text input
Ashkenazi Jewish
Eurasian -Japanese and Canadian mix
Caucasian, rather than white
Japanese
Northern European
Ashkenazi Jewish
Canadian Euro-origin Caucasian
Born in Canada

# Question 1 / Question 14

What province, region or territory do you primarily work in? / Please select your current gross salary range (excluding bonuses).

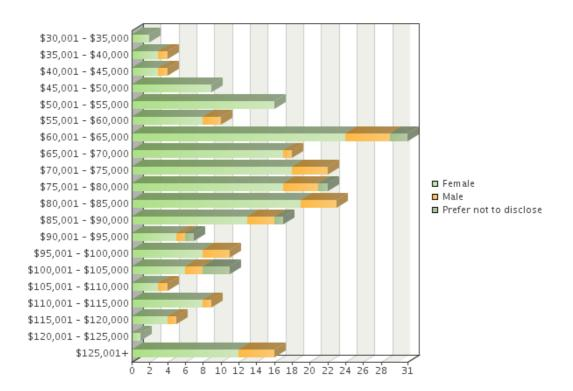


	Alberta	Atlantic Provinces	British Columbia	Manitoba	Ontario (Metro Toronto)	Ontario (Outside Toronto)	Quebec	Saskatchewa n	Sum
\$30,001 - \$35,000						2			2
\$35,001 - \$40,000		1		1		2			4
\$40,001 - \$45,000			1		2		1		4
\$45,001 - \$50,000		1			5	1		2	9
\$50,001 - \$55,000		2	3		7	4			16
\$55,001 - \$60,000	1		1	1	6	2			11
\$60,001 - \$65,000	3		7	3	15	1	2		31
\$65,001 - \$70,000	2	1			9	4	1	1	18
\$70,001 - \$75,000	1	3	2		12	2	2		22
\$75,001 - \$80,000	2	2	3		13	1		1	22
\$80,001 - \$85,000	3		5		7	6	2		23
\$85,001 - \$90,000	4	3	1		3	4	2		17
\$90,001 - \$95,000	1		1	1	2	2			7
\$95,001 - \$100,000		2	3		4	2			11
\$100,001 - \$105,000	2	3	3		1	1	1		11
\$105,001 - \$110,000		1			3				4

	Alb	Atl	ВС	Man	Tor	Ont outside TO	QC	Sask	SUM
\$110,001 - \$115,000	1		1		5	2			9
\$115,001 - \$120,000		1			2	2			5
\$120,001 - \$125,000			1						1
\$125,001+	2		1		7	4	2		16
Sum	22	20	33	6	103	42	13	4	243

### Question 31 / Question 14

Please indicate your gender identity: / Please select your current gross salary range (excluding bonuses).



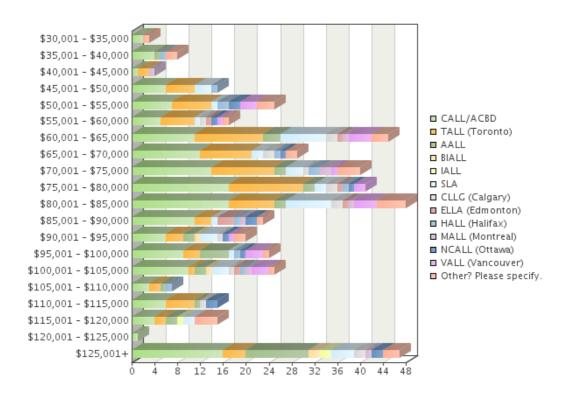
	Female	Male	Prefer not to disclose	Sum
\$30,001 - \$35,000	2			2
\$35,001 - \$40,000	3	1		4
\$40,001 - \$45,000	3	1		4
\$45,001 - \$50,000	9			9
\$50,001 - \$55,000	16			16
\$55,001 - \$60,000	8	2		10
\$60,001 - \$65,000	24	5	2	31
\$65,001 - \$70,000	17	1		18
\$70,001 - \$75,000	18	4		22
\$75,001 - \$80,000	17	4	1	22
\$80,001 - \$85,000	19	4		23
\$85,001 - \$90,000	13	3	1	17
\$90,001 - \$95,000	5	1	1	7
\$95,001 - \$100,000	8	3		11
\$100,001 - \$105,000	6	2	3	11
\$105,001 - \$110,000	3	1		4
\$110,001 - \$115,000	8	1		9

	Female	Male	Not Disclosed	SUM
\$115,001 - \$120,000	4	1		5
\$120,001 - \$125,000	1			1
\$125,001+	12	4		16
Sum	196	38	8	242

<sup>\*</sup>Sequence of numbers in a cell

#### Question 30 / Question 14

Please select any of the following associations you belong to: / Please select your current gross salary range (excluding bonuses).



	CALL/ACBD	TALL (Toronto)	AALL	BIALL	IALL	SLA	CLLG (Calgary)	ELLA (Edmonton)	HALL (Halifax)
\$30,001 - \$35,000	2								
\$35,001 - \$40,000	4		1						1
\$40,001 - \$45,000	1	2							
\$45,001 - \$50,000	6	5				3			1
\$50,001 - \$55,000	7	7				1			2
\$55,001 - \$60,000	5	6				1	1	1	
\$60,001 - \$65,000	11	12	3			8	2	1	
\$65,001 - \$70,000	12	9				2	2		1
\$70,001 - \$75,000	14	11	2			3	1		2
\$75,001 - \$80,000	17	13	2			2	2	1	1
\$80,001 - \$85,000	17	8	2			8	2	1	
\$85,001 - \$90,000	11	3				1		3	1
\$90,001 - \$95,000	6	3	2	1		3	1		
\$95,001 - \$100,000	9	3	5			1			1
\$100,001 - \$105,000	10	1	2	1		3	1	1	1
\$105,001 - \$110,000	3	2	1						1

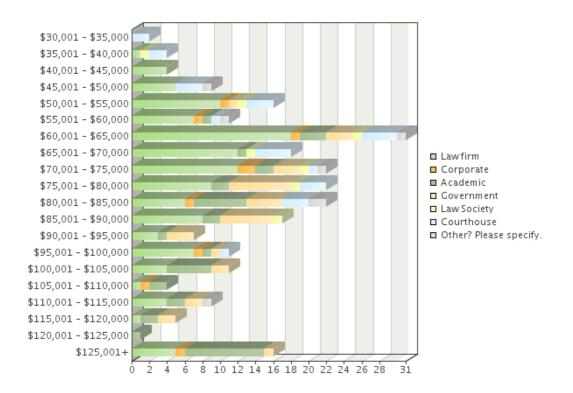
	CALL/ ACBD	TALL	AALL	BIALL	IALL	SLA	CLLG	ELLA	HALL
\$110,001 - \$115,000	6	5	1				1		
\$115,001 - \$120,000	4	2	2		1	2			
\$120,001 - \$125,000	1								
\$125,001+	16	4	11	2	2	4	2		
Sum	162	96	34	4	3	42	15	8	12

	MALL (Montreal)	NCALL (Ottawa)	VALL (Vancouver)	Other? Please specify.	Sum
\$30,001 - \$35,000				1	3
\$35,001 - \$40,000				2	8
\$40,001 - \$45,000	1				4
\$45,001 - \$50,000					15
\$50,001 - \$55,000		2	3	3	25
\$55,001 - \$60,000		1	1	1	17
\$60,001 - \$65,000	1		4	3	45
\$65,001 - \$70,000		1		2	29
\$70,001 - \$75,000	2		1	4	40
\$75,001 - \$80,000		1	2		41
\$80,001 - \$85,000	1		4	5	48
\$85,001 - \$90,000	1	2		1	23
\$90,001 - \$95,000		1	1	2	20
\$95,001 - \$100,000		1	3	1	24
\$100,001 - \$105,000	1		3	1	25
\$105,001 - \$110,000					7
\$110,001 - \$115,000		2			15
\$115,001 - \$120,000				4	15
\$120,001 - \$125,000					1
\$125,001+	1	2		3	47
Sum	8	13	22	33	452

<sup>\*</sup>Sequence of numbers in a cell

### Question 2 / Question 14

In which type of library do you work? / Please select your current gross salary range (excluding bonuses).



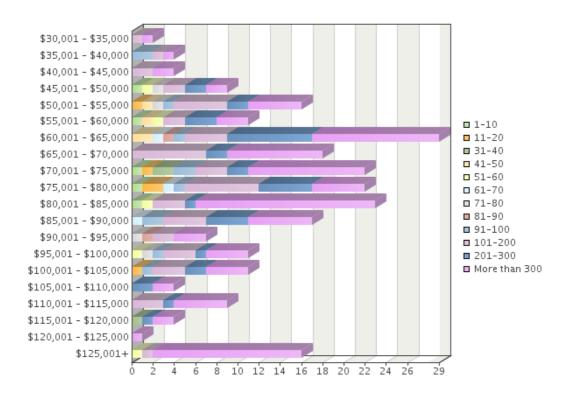
	Law firm	Corporate	Academic	Government	Law Society	Courthouse	Other? Please specify.	Sum
\$30,001 - \$35,000						2		2
\$35,001 - \$40,000	1				1	2		4
\$40,001 - \$45,000	4							4
\$45,001 - \$50,000	5					3	1	9
\$50,001 - \$55,000	10	1		1	1	3		16
\$55,001 - \$60,000	7	1	1			1	1	11
\$60,001 - \$65,000	18	1	3	3	1	4	1	31
\$65,001 - \$70,000	12		1		1	4		18
\$70,001 - \$75,000	12	2	2	3	1	1	1	22
\$75,001 - \$80,000	9		2	7	1	3		22
\$80,001 - \$85,000	6	1	6	4		3	2	22
\$85,001 - \$90,000	8		2	6	1			17
\$90,001 - \$95,000	3		1	3				7
\$95,001 - \$100,000	7	1	1	1		1		11
\$100,001 - \$105,000	4		5	2				11
\$105,001 - \$110,000	1	1	2					4
\$110,001 - \$115,000	4		2	2			1	9

	Firm	Corp	Acad	Gov't	Law Soc.	Crt.House	Other	SUM
\$115,001 - \$120,000	1		2	2				5
\$120,001 - \$125,000			1					1
\$125,001+	5	1	9	1				16
Sum	117	9	40	35	7	27	7	242

<sup>\*</sup>Sequence of numbers in a cell

### Question 10 / Question 14

Approximately how many legal professionals and students are served by your library? / Please select your current gross salary range (excluding bonuses).



	1-10	11-20	31-40	41-50	51-60	61-70	71-80	81-90	91-100
\$30,001 - \$35,000									
\$35,001 - \$40,000									2
\$40,001 - \$45,000									
\$45,001 - \$50,000	1				1		1		
\$50,001 - \$55,000		1		1			1		1
\$55,001 - \$60,000	1			1	1				
\$60,001 - \$65,000				2		1		1	1
\$65,001 - \$70,000									
\$70,001 - \$75,000	1	1	2						2
\$75,001 - \$80,000	1	2				1			1
\$80,001 - \$85,000	1				1				
\$85,001 - \$90,000						1			2
\$90,001 - \$95,000							1	1	
\$95,001 - \$100,000					1		1		1
\$100,001 - \$105,000		1							1
\$105,001 - \$110,000									

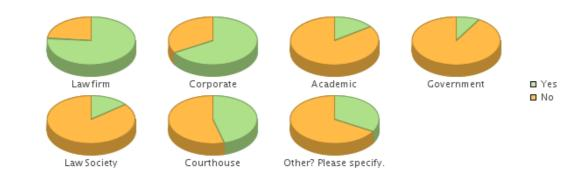
	1-10	11-20	31-40	41-50	51-60	61-70	71-80	81-90	91-100
\$110,001 - \$115,000									
\$115,001 - \$120,000			1						
\$120,001 - \$125,000									
\$125,001+					1				
Sum	5	5	3	4	5	3	4	2	11

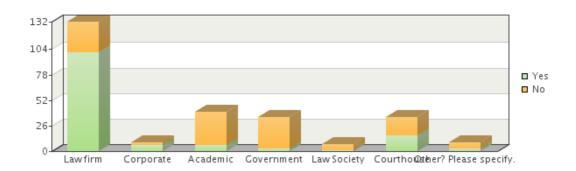
	101-200	201-300	More than 300	Sum
\$30,001 - \$35,000	1		1	2
\$35,001 - \$40,000	1		1	4
\$40,001 - \$45,000	2		2	4
\$45,001 - \$50,000	2	2	2	9
\$50,001 - \$55,000	5	2	5	16
\$55,001 - \$60,000	2	3	3	11
\$60,001 - \$65,000	4	8	12	29
\$65,001 - \$70,000	7	2	9	18
\$70,001 - \$75,000	3	2	11	22
\$75,001 - \$80,000	7	5	5	22
\$80,001 - \$85,000	3	1	17	23
\$85,001 - \$90,000	4	4	6	17
\$90,001 - \$95,000	2		3	7
\$95,001 - \$100,000	3	1	4	11
\$100,001 - \$105,000	3	2	4	11
\$105,001 - \$110,000		2	2	4
\$110,001 - \$115,000	3	1	5	9
\$115,001 - \$120,000		1	2	4
\$120,001 - \$125,000			1	1
\$125,001+	1		14	16
Sum	53	36	109	240

<sup>\*</sup>Sequence of numbers in a cell

# Question 15 / Question 2

### Did you receive a bonus in the past 12 months? / In which type of library do you work?



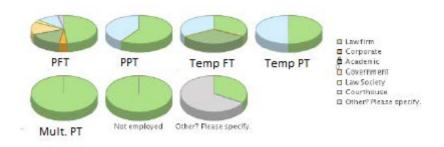


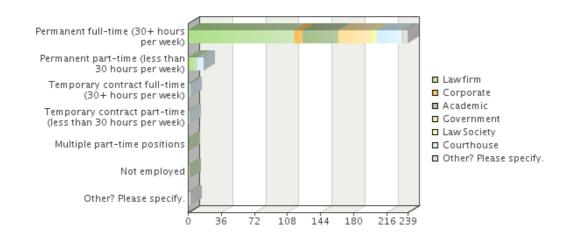
	Yes	No	Sum
Law firm	101	31	132
Corporate	6	3	9
Academic	6	34	40
Government	3	32	35
Law Society	1	6	7
Courthouse	16	19	35
Other? Please specify.	3	6	9
Sum	136	131	267

<sup>\*</sup>Sequence of numbers in a cell

### Question 2 / Question 11

#### In which type of library do you work? / What is your current work status?



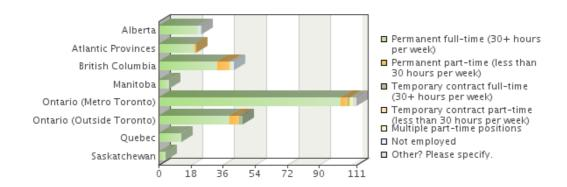


	Law firm	Corporate	Academic	Government	Law Society	Courthouse	Other? Please specify.	Sum
Permanent full-time (30+ hours per week)	116	9	39	35	7	26	7	239
Permanent part-time (less than 30 hours per week)	10					7		17
Temporary contract full- time (30+ hours per week)	1		1			1		3
Temporary contract part- time (less than 30 hours per week)	1					1		2
Multiple part- time positions	1							1
Not employed	2							2
Other? Please specify.	1						2	3
Sum	132	9	40	35	7	35	9	267

<sup>\*</sup>Sequence of numbers in a cell

### Question 11 / Question 1

#### What is your current work status? / What province, region or territory do you primarily work in?

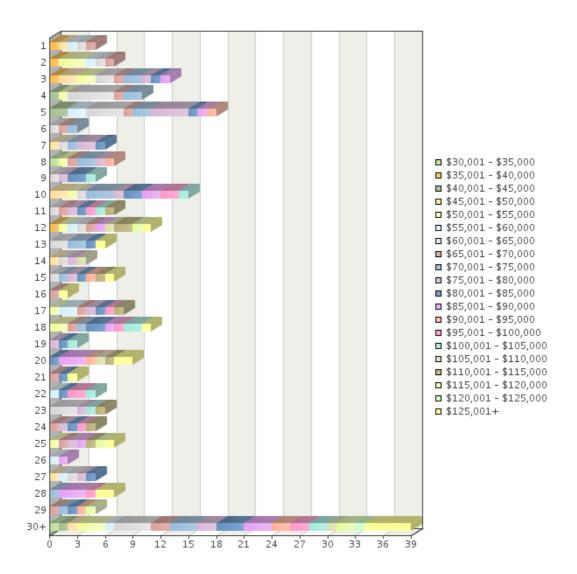


	Permanent full-time (30+ hours per week)	Permanent part-time (less than 30 hours per week)	Temporary contract full- time (30+ hours per week)	Temporary contract part- time (less than 30 hours per week)	Multiple part- time positions	Not employed	Other? Please specify.	Sum
Alberta	22					1	1	24
Atlantic Provinces	20	1						21
British Columbia	33	7		1		1		42
Manitoba	6							6
Ontario (Metro Toronto)	102	4	1	1	1		2	111
Ontario (Outside Toronto)	40	5	2					47
Quebec	13							13
Saskatchewa n	4							4
Sum	240	17	3	2	1	2	3	268

<sup>\*</sup>Sequence of numbers in a cell

### Question 14 / Question 8

Please select your current gross salary range (excluding bonuses). / How many years have you worked in the library and information science field, including law libraries?



	\$30,001 - \$35,000	\$35,001 - \$40,000	\$40,001 - \$45,000	\$45,001 - \$50,000	\$50,001 - \$55,000	\$55,001 - \$60,000	\$60,001 - \$65,000	\$65,001 - \$70,000	\$70,001 - \$75,000
1		1		1		1	1	1	
2		1			3	1	1	1	
3		1		2	2		2	1	2
4			1		1		5	1	2
5			2			2	4	1	2
6							1	1	1
7				1			1		1
8	1				1			1	2
9							1		
10				2	1		1		3
11							1	1	
12		1			1	1	1	1	
13		_					2		2
14				1			1		
15							1		1
16								1	
17					1	2		1	

	30-35K	35.1-40k	40.1-45k	45.1-50k	51.1-55k	55.1-60k	60.1-65k	65.1-70k	70.1-75k
18					2			1	1
19									
20									
21								1	
22						1			
23							3		
24								1	
25					1			1	
26						1			
27				1		1	1		
28									1
29								1	1
30+	1		1	1	3	1	4	2	3
Sum	2	4	4	9	16	11	31	18	22

	\$75,001 - \$80,000	\$80,001 - \$85,000	\$85,001 - \$90,000	\$90,001 - \$95,000	\$95,001 - \$100,000	\$100,001 - \$105,000	\$105,001 - \$110,000	\$110,001 - \$115,000	\$115,001 - \$120,000
1									
2									
3	1	1	1						
4									
5	4	1	1	1					
6									
7	2	1							
8	1			1					
9	1	2				1			
10	1	2	2		2	1			
11	1	1			1	1		1	
12			1				1	2	1
13		1							
14	1						1		
15	1	1		1				1	
16									
17	1	1			1			1	
18		2	1		1	2			
19	1	1				1			
20		1	3	1			1	1	
21		1							
22		1			2	1			
23	1					1		1	
24	1	1			1			1	
25	1		1					1	1
26			1						
27	1	1							
28			3		1				
29		1		1					1
30+	2	3	3	2	2	2	1		2
Sum	21	23	17	7	11	10	4	9	5

	\$120,001 - \$125,000	\$125,001+	Sum
1			5
2			7
3			13
4			10
5			18

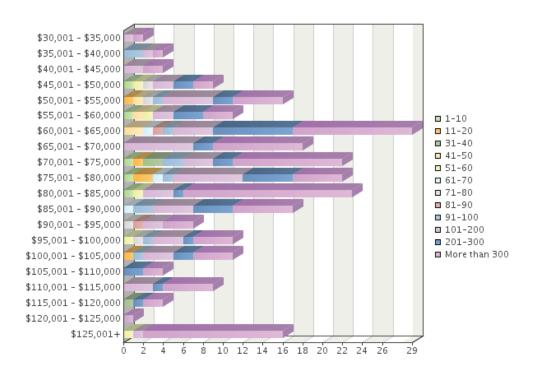
120.1-125k 125.1+k

6			3
7			6
8			7
9			5
10			15
11			7
12		1	11
13		1	6
14			4
15		1	7
16		1	2
17			8
18		1	11
19			3
20		2	9
21		1	3
22			5
23			6
24			5
25		1	7
26			2
27			5
28		2	7
29			5
30+	1	5	39
Sum	1	16	241

<sup>\*</sup>Sequence of numbers in a cell

### Question 10 / Question 14

Approximately how many legal professionals and students are served by your library? / Please select your current gross salary range (excluding bonuses).

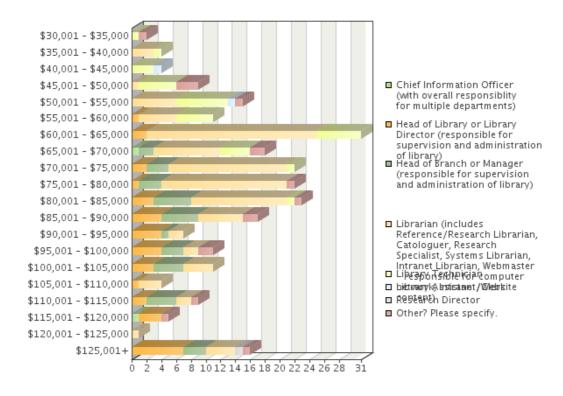


	1-50	51-100	101-200	201-300	300+	SUM
\$30,001 - \$35,000			1		1	2
\$35,001 - \$40,000		2	1		1	4
\$40,001 - \$45,000			2		2	4
\$45,001 - \$50,000	1	2	2	2	2	9
\$50,001 - \$55,000	2	2	5	2	5	16
\$55,001 - \$60,000	2	1	2	3	3	11
\$60,001 - \$65,000	2	3	4	8	12	29
\$65,001 - \$70,000			7	2	9	18
\$70,001 - \$75,000	4	2	3	2	11	22
\$75,001 - \$80,000	3	2	7	5	5	22
\$80,001 - \$85,000	1	1	3	1	17	23
\$85,001 - \$90,000		3	4	4	6	17
\$90,001 - \$95,000	·	2	2		3	7
\$95,001 - \$100,000		3	3	1	4	11
\$100,001 - \$105,000	1	1	3	2	4	11
\$105,001 - \$110,000				2	2	4

	1-50	51-100	101-200	201-300	300+	SUM
\$110,001 - \$115,000			3	1	5	9
\$115,001 - \$120,000	1			1	2	4
\$120,001 - \$125,000					1	1
\$125,001+		1	1		14	16
Sum	17	25	53	36	109	240

#### Question 5 / Question 14

Which one of the following job titles most closely matches your role? / Please select your current gross salary range (excluding bonuses).



	Chief Information Officer (with overall responsiblity for multiple departments)	Head of Library or Library Director (responsible for supervision and administratio n of library)	Head of Branch or Manager (responsible for supervision and administratio n of library)	Librarian (includes Reference/R esearch Librarian, Catologuer, Research Specialist, Systems Librarian, Intranet Librarian, Webmaster responsible for computer network, Intranet/Web site content)	Library Technician	Library Assistant/Cle rk	Research Director	Other? Please specify.	Sum
\$30,001 - \$35,000					1			1	2
\$35,001 - \$40,000				3	1				4
\$40,001 - \$45,000					3				4
\$45,001 - \$50,000				1	5			3	9
\$50,001 - \$55,000				6	7			1	15
\$55,001 - \$60,000		1		5	5				11
\$60,001 - \$65,000		2		23	6				31
\$65,001 - \$70,000			2	9	4			2	18
\$70,001 - \$75,000		2	3	16	1				22
\$75,001 - \$80,000		1	3	17				1	22
\$80,001 - \$85,000		3	5	13	1			1	23

	CIO	Hd Lib	Hd Brnch	Lib'rn	Lib Tech	Lib Asst	Rsrch Dir	Other	SUM
\$85,001 - \$90,000		4	5	6				2	17
\$90,001 - \$95,000		4	1	2					7
\$95,001 - \$100,000		4	3	2				2	11
\$100,001 - \$105,000		3	4	4					11
\$105,001 - \$110,000		1		3					4
\$110,001 - \$115,000		2	4	2				1	9
\$115,001 - \$120,000		3						1	5
\$120,001 - \$125,000				1					1
\$125,001+		7	3	4				1	16
Sum	2	37	33	117	34	2	1	16	242

# Question 6 / Question 14

Please indicate your level of education. Check all that apply. / Please select your current gross salary range (excluding bonuses).

	M.L.S., M.L.I.S., M.I.ST, M.I. or other library- related Masters degree	L.L.B. or J.D.	Other (non- library) Masters degree	Ph.D.	B.I., B.L.S. or other library- related undergraduat e degree	Other (non- library) university undergraduat e degree	Post- secondary degree/diplo ma in library- related field	Library technician diploma	Other? Please specify.
\$30,001 - \$35,000						1		2	
\$35,001 - \$40,000	2		1			1		2	
\$40,001 - \$45,000						1	3	2	
\$45,001 - \$50,000	4					2		4	1
\$50,001 - \$55,000	7		1		1	9		5	2
\$55,001 - \$60,000	4	1	1		1	8		5	
\$60,001 - \$65,000	22	1				10		8	2
\$65,001 - \$70,000	10	2				5	1	6	2
\$70,001 - \$75,000	18		5			7	1	2	1
\$75,001 - \$80,000	20	2	4			10		2	
\$80,001 - \$85,000	16	3	2			9		5	1
\$85,001 - \$90,000	11	3	1		1	3	1	3	1
\$90,001 - \$95,000	7	1				2			
\$95,001 - \$100,000	11	1	3			6			3
\$100,001 - \$105,000	11	2	2		1	5			1
\$105,001 - \$110,000	4	2	1	1		1		1	
\$110,001 - \$115,000	8	1	1			4		1	
\$115,001 - \$120,000	5	1	2			2			1
\$120,001 - \$125,000	1								
\$125,001+	14	7	6			3		1	
Sum	175	27	30	1	4	89	6	49	15

	Sum
\$30,001 - \$35,000	3
\$35,001 - \$40,000	6
\$40,001 - \$45,000	6
\$45,001 - \$50,000	11
\$50,001 - \$55,000	25
\$55,001 - \$60,000	20
\$60,001 - \$65,000	43

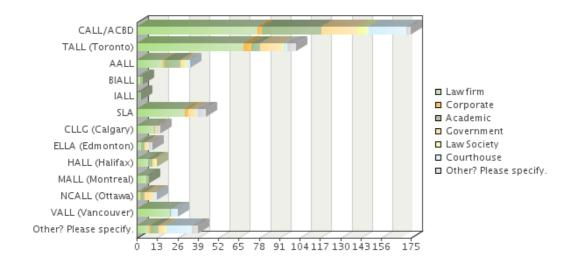
#### SUM

\$65,001 - \$70,000	26
\$70,001 - \$75,000	34
\$75,001 - \$80,000	38
\$80,001 - \$85,000	36
\$85,001 - \$90,000	24
\$90,001 - \$95,000	10
\$95,001 - \$100,000	24
\$100,001 - \$105,000	22
\$105,001 - \$110,000	10
\$110,001 - \$115,000	15
\$115,001 - \$120,000	11
\$120,001 - \$125,000	1
\$125,001+	31
Sum	396

<sup>\*</sup>Sequence of numbers in a cell

### Question 2 / Question 30

In which type of library do you work? / Please select any of the following associations you belong to:



	Law firm	Corporate	Academic	Government	Law Society	Courthouse	Other? Please specify.	Sum
CALL/ACBD	77	3	38	23	7	24	3	175
TALL (Toronto)	68	5	6	14	1	2	6	102
AALL	17	1	10	3	1	2		34
BIALL	2		2					4
IALL			3					3
SLA	31	2		5		1	5	44
CLLG (Calgary)	11		1	1			2	15
ELLA (Edmonton)	3		2	2		1	2	10
HALL (Halifax)	7		3	2	1			13
MALL (Montreal)	6		2					8
NCALL (Ottawa)	2	1	2	6		2		13
VALL (Vancouver)	21		1			4		26
Other? Please specify.	8	1	5	4	1	16	4	39
Sum	253	13	75	60	11	52	22	486

<sup>\*</sup>Sequence of numbers in a cell